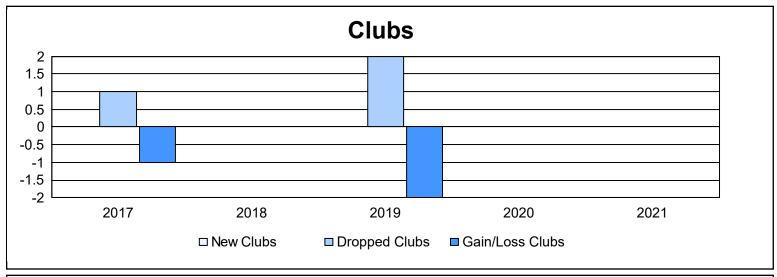
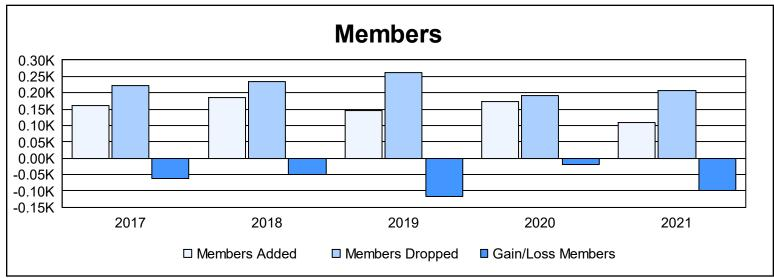
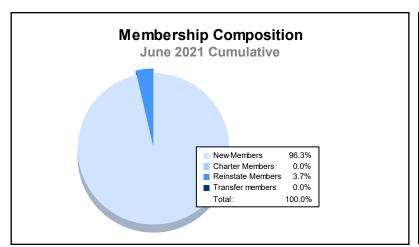
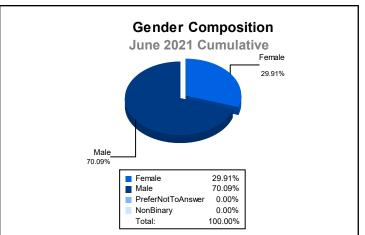
District 334 E As of June 2021 Cumulative

Year	New Clubs	Dropped Clubs	Gain/ Loss Clubs	New Members	Charter Members	Reinstate Members	Transfer Members	Total Member Added	Total Members Dropped	Gain/ Loss Members
2016-2017	0	1	-1	156	0	4	1	161	223	-62
2017-2018	0	0	0	176	0	7	1	184	235	-51
2018-2019	0	2	-2	139	0	3	5	147	263	-116
2019-2020	0	0	0	167	0	3	2	172	191	-19
2020-2021	0	0	0	104	0	4	0	108	206	-98
Average	0	1	-1	148	0	4	2	154	224	-69









MBR0065 Page 2 of 2 8/17/2021 9:40:39AM